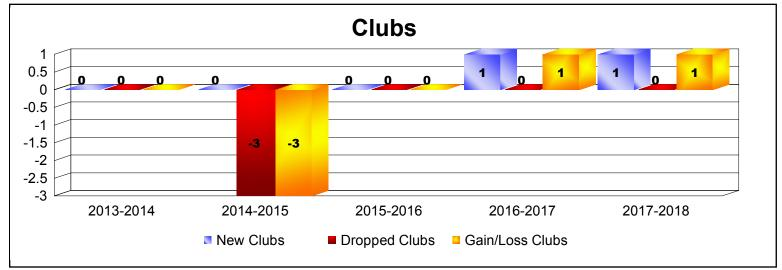
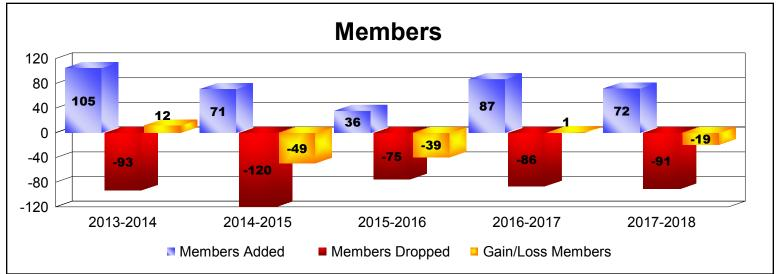
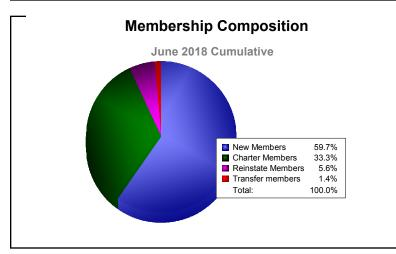
District 14 K

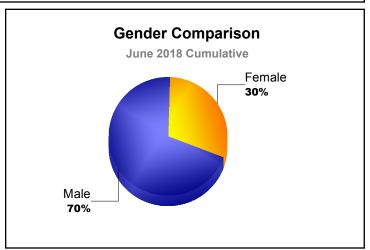
As of June 2018 Cumulative

Year	New Clubs	Dropped Clubs	Gain/ Loss Clubs	New Members	Charter Members	Reinstate Members	Transfer Members	Total Member Added	Total Members Dropped	Gain/ Loss Members
2013-2014	0	0	0	70	0	22	13	105	-93	12
2014-2015	0	-3	-3	68	0	1	2	71	-120	-49
2015-2016	0	0	0	31	1	0	4	36	-75	-39
2016-2017	1	0	1	59	24	1	3	87	-86	1
2017-2018	1	0	1	43	24	4	1	72	-91	-19
Average	0	-1	0	54	10	6	5	74	-93	-19









MBR0065 Page 1 of 1 8/27/2018 9:27:04AM